STATE OF FLORIDA DEPARTMENT OF TRANSPORTATION

INTELLIGENT TRANSPORTATION SYSTEMS PLANS

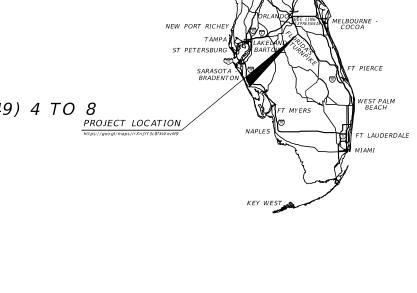
INDEX OF ITS PLANS

IT-7

TYPICAL CONDUIT INSTALLATION DETAILS

FINANCIAL PROJECT ID 436194-1-58-01

SHEET DESCRIPTION OSCEOLA COUNTY (92550) KEY SHEET IT-1 IT-2 SUMMARY OF PAY ITEMS IT-3 GENERAL NOTES COUNTY ROAD 525 (NEPTUNE ROAD) IT-4 PLAN SHEET IT-5 ITS SPLICING DIAGRAMS WIDEN TPK (SR91), PARTIN SETTLEMENT RD TO OSCEOLA PKWY (MP243.5-249) 4 TO 8 IT-6 TYPICAL SPLICE BOX DETAIL




THIS PROJECT TO BE LET TO CONTRACT WITH COUNTY PROJECT ID:

AUGUSTINE

AYTONA BEACH

445415-2-58-01



THIS ITEM HAS BEEN DIGITALLY SIGNED AND SEALED BY

ON THE DATE ADJACENT TO THE SEAL

PRINTED COPIES OF THIS DOCUMENT ARE NOT CONSIDERED SIGNED AND SEALED AND THE SIGNATURE MUST BE VERIFIED ON ANY ELECTRONIC COPIES.

INTELLIGENT TRANSPORTATION SYSTEMS PLANS ENGINEER OF RECORD:

DILIP K. MUNDKUR, P.E. NO.: 49031 BES, INC. 225 AVENUE D NW WINTER HAVEN, FLORIDA 33881 (813) 985-7800 CONTRACT NO.: TBD VENDOR NO.: 20-0242028

FDOT PROJECT MANAGER:

MO HASSAN, P.E.

GEC PROJECT MANAGER:

SUMAN JULURU, P.E.

CONSTRUCTION	FISCAL	SHEET
CONTRACT NO.	YEAR	NO.
	23	IT-1

v/2023 11:53:00 AM Roksana /orksets/FD0T\0224_NEPTUNE_43619415801_0RD\/ITS\KEYSIT01.dgn

TABULATION OF QUANTITIES

PAY ITEM	DESCRIPTION	UNIT	SHEET NU	MBERS	TH		AND T A L
NO.				PLAN FIN		FINAL PLAN	FINAL
611-1-1	ITSFM SUBSURFACE DOCUMENTATION- PROJECT LENGTH	LF	847.00		847.00	847.00	
611-2-2	ITSFM LOCATION DOCUMENTATION- ITS SITE	EA	1.00		1.00	1.00	
630-2-12	CONDUIT, FURNISH & INSTALL, DIRECTIONAL BORE	LF	964.00		964.00	964.00	
633 - 1 - 123	FIBER OPTIC CABLE, F&I, UNDERGROUND, 49-96 FIBERS	LF	1564.00		1564.00	1564.00	
633-2-31	FIBER OPTIC CONNECTION, INSTALL, SPLICE	EA	192.00		192.00	192.00	
633-3-11	FIBER OPTIC CONNECTION HARDWARE, F&I, SPLICE ENCLOSURE	EA	2.00		2.00	2.00	
633-3-12	FIBER OPTIC CONNECTION HARDWARE, F&I, SPLICE TRAY	EA	12.00		12.00	12.00	
633-6	FIBER OPTIC CABLE LOCATOR	DA	820.00		820.00	820.00	
635 - 2 - 118	PULL & SPLICE BOX, F&I, HS-20 FOR TPE, 54" X 54"	EA	1.00		1.00	1.00	
635-2-12	PULL BOX, F&I, 24" X 36" COVER SIZE	EA	2.00		2.00	2.00)

	d
1 AM Roksana	::\Worksets\FDOT\0224 NEPTHNF 43619415801 ORD\ITS\SPDT T01
11:53:01	FD0T\0224
/16/2023	-\Worksets\

	REVIS	SIONS		ENGINEER OF RECORD	STATE OF FLORIDA			
DATE	DESCRIPTION	DATE	DESCRIPTION	DILIP K. MUNDKUR	DEP	NSPORTATION		
				LICENSE NUMBER: 49031 BES. INC.				
					ROAD NO.	COUNTY	FINANCIAL PROJECT ID	
				225 AVENUE D NW WINTER HAVEN, FL 33881	NEPTUNE	OSCEOLA	436194-1-58-01	

SUMMARY OF PAY ITEMS

SHEET NO.

GENERAL:

- 1. PRIOR TO SPLICING, COORDINATE WITH FTE NETWORK DEPARTMENT FOR SPLICING DETAIL CONFIRMATION.
- 2. PRIOR TO BEGINNING ANY SPLICING WORK OF THE EXISTING 96-STRAND FIBER BACKBONE, PROVIDE 14-DAY ADVANCE NOTIFICATION TO THE FOLLOWING FTE AGENCIES AT A MINIMUM.
 - SUNWATCH OPERATIONS AT 877-786-3375 AND EMAIL AT TPKOUTAGE@DOT.STATE.FL.US
 - FTE ITS: (954) 934-1400
- 3. SPLICE PROPOSED 96 SM FIBER OPTIC CABLE TO EXISTING 96 SM FIBER OPTIC CABLE BUFFER TO BUFFER.
- 4. CONTRACTOR SHALL SCHEDULE OPERATIONS SO THAT COMMUNICATIONS DOWNTIME IS LIMITED TO FOUR HOURS.
- 5. DIRECTIONAL BORE LOGS MUST BE SUBMITTED WITH ASBUILTS AT THE END OF PROJECT.

CONDUIT:

- 1. THE FIBER OPTIC CONDUIT SYSTEM MUST CONSIST OF A MINIMUM OF FOUR (4) 1-1/4" CONDUITS FOR THE BACKBONE DUCT BANK. ONE (1) OF THE CONDUITS MUST CONTAIN THE FIBER OPTIC CABLE (FOC) BACKBONE. ONE (1) OF THE CONDUITS MUST CONTAIN TONE WIRE AND THE OTHER TWO (2) REMAINING CONDUITS ARE SPARES. THE CONDUITS MUST UTILIZE THE COLORS AS DESCRIBED BELOW. IN ADDITION, FOR CONDUITS THAT REQUIRE STRIPES, INCLUDE THREE (3) EQUALLY SPACED LONGITUDINAL STRIPES OF SUFFICIENT WIDTH AND COLOR INTENSITY TO BE EASILY DISTINGUISHED.
 - -ORANGE WITHOUT STRIPES (FIBER OPTIC CABLE BACKBONE)
 - -ORANGE WITH WHITE STRIPES (TONE WIRE)
 - -ORANGE WITH GREEN STRIPES (SPARE)
 - -ORANGE WITH BLACK STRIPES (SPARE)
- ELECTRICAL CONDUIT SYSTEM:
 - -RED WITHOUT STRIPES (2" MINIMUM FOR UNDERGROUND CIRCUITS)
- 2. WARNING TAPE SHALL READ "CAUTION: TURNPIKE FIBER OPTIC BURIED BELOW".

ITS CONSTRUCTION PHASING:

- 1. FOLLOWING INSTALLATION, THE PROPOSED FIBER OPTIC CABLE MUST HAVE OTDR TESTING COMPLETED AND ACCEPTED ON ALL FIBERS PRIOR TO THE CONTRACTOR CUTTING THE EXISTING FIBER SYSTEM AND INTEGRATING THE PROPOSED EQUIPMENT.
- 2. UPON COMPLETION OF THE INSTALLATION OF THE PROPOSED FIBER OPTIC CABLE SHOWN HEREIN, THE CONTRACTOR SHALL SCHEDULE A PRE-SPLICE MEETING. ATTENDANCE FOR THIS PRE-SPLICE MEETING SHALL INCLUDE THE TURNPIKE ENTERPRISE AND THE ENGINEER.
- 3. MAINTENANCE OF COMMUNICATION WORK FOR THE EXISTING ITS SHALL BE PERFORMED DURING THE TRAFFIC CONTROL PHASE NOTED IN THE PLANS AND PRIOR TO DISRUPTION TO THE EXISTING SYSTEM.

UTILITIES RELATED NOTES:

1. THE UTILITIES SHOWN IN THESE PLANS REPRESENT APPROXIMATE LOCATIONS OF THE UTILITIES AND ARE FOR INFORMATIONAL PURPOSES ONLY AND DO NOT REPRESENT THE EXTENT OF UTILITIES ON THIS PROJECT. IT IS THE CONTRACTOR'S RESPONSIBILITY TO DESIGNATE, LOCATE, AND PROTECT ALL EXISTING ABOVEGROUND AND UNDERGROUND STRUCTURES AND FACILITIES LOCATED WITHIN THE PROJECT LIMITS DURING FIBER AND EQUIPMENT INSTALLATIONS. A LISTING OF KNOWN UTILITIES WITHIN THE PROJECT LIMITS CAN BE FOUND IN THE ROADWAY PLANS ON THE UTILITY ADJUSTMENT GENERAL NOTES SHEET.

FTE ITS POINTS OF CONTACT:

GENERAL ITS COORDINATION, TURNPIKE ITS HELP DESK 954-934-1400

LEGEND:

PROPOSED CONDUIT DIRECTIONAL BORE FOR FIBER OPTIC CABLING

AND ELECTRICAL SERVICE WIRES.

(SEE PLAN SHEETS FOR FURTHER INFORMATION)

PROPOSED SPLICE VAULT

EXISTING SPLICE VAULT



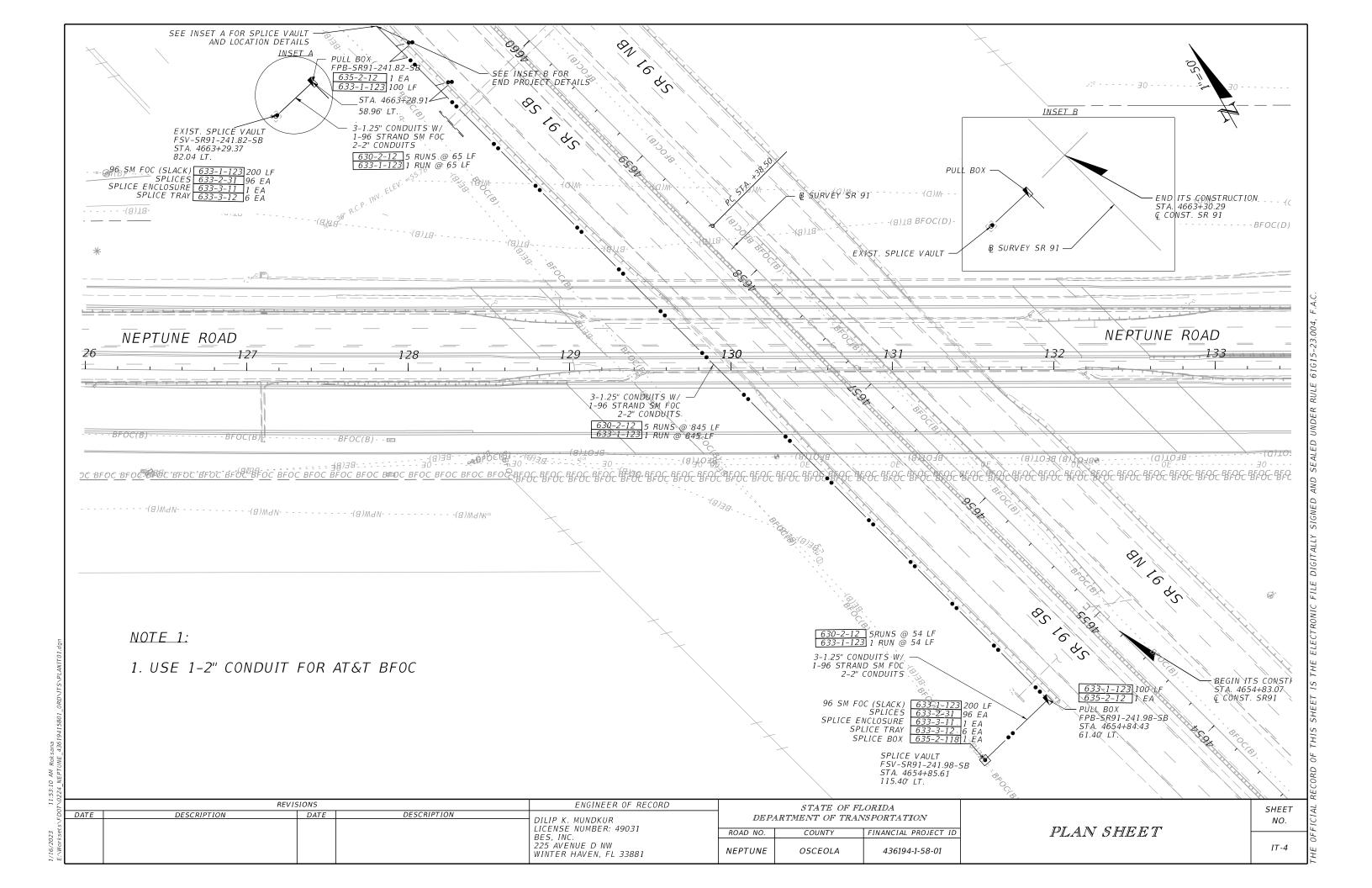
PROPOSED PULL BOX


5/2023 11:53:03 AM Roksana Worksets\FDOT\0224 NEPTUNE 43619415801_0RD\ITS

	REVIS	ENGINEER OF RECORD		STATE OF FL	ORIDA		
DATE	DESCRIPTION	DATE	DESCRIPTION	DILIP K. MUNDKUR	DEPARTMENT OF TRANSPOR		·
				LICENSE NUMBER: 49031 BES, INC. 225 AVENUE D NW WINTER HAVEN, FL 33881			
					ROAD NO.	COUNTY	FINANCIAL PROJECT ID
					NEPTUNE	OSCEOLA	436194-1-58-01

GENERAL NOTES

SHEET NO.





<u>LEGEND:</u>

• FUSION SPLICE (PROPOSED)

SM SINGLE MODE

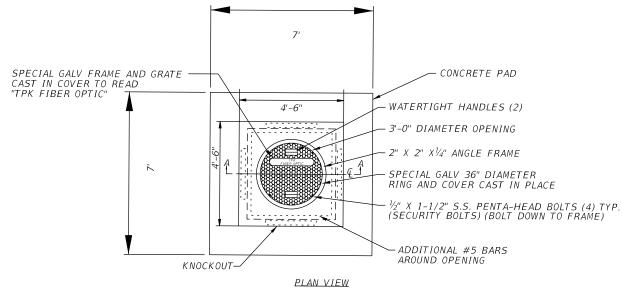
G SM BLUE D BUFFER TUBE

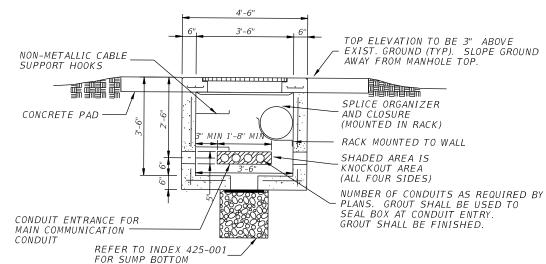
	REVI.	ENGINEER OF RECORD		STATE OF FI	CORIDA		
DATE	DESCRIPTION	DATE	DESCRIPTION	DILIP K. MUNDKUR LICENSE NUMBER: 49031 BES, INC. 225 AVENUE D NW WINTER HAVEN, FL 33881	DEP	ARTMENT OF TRAI	
					ROAD NO.	COUNTY	FINANCIAL PROJECT ID
					NEPTUNE	OSCEOLA	436194-1-58-01

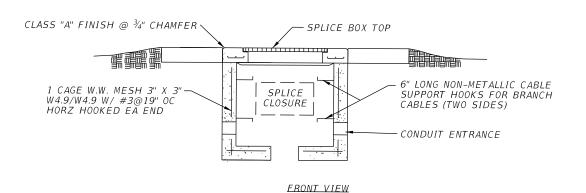
ITS SPLICING DIAGRAMS

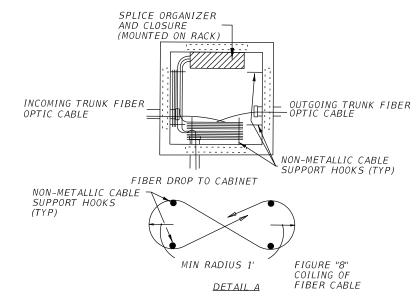
SHEET NO.



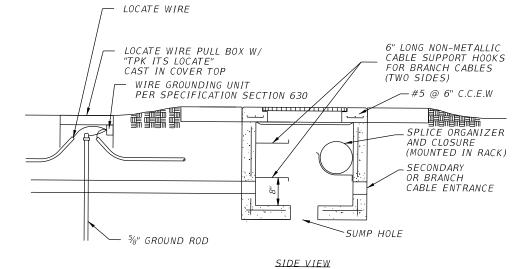








SECTION A-A



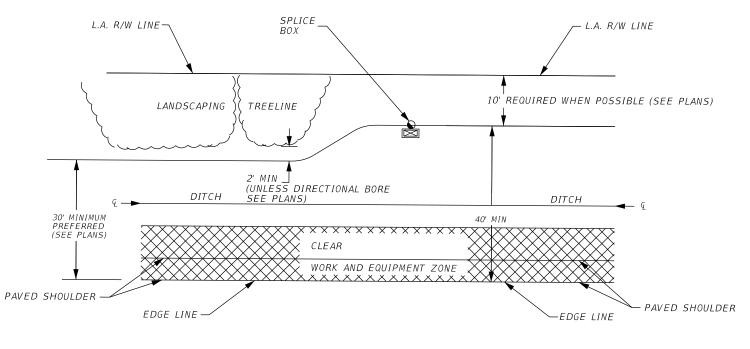
- **NOTES**
- 1. CONDUITS ENTER THROUGH KNOCKOUTS.
- 2. REFER TO INDEX No. 425-001 AND 425-010 FOR SPLICE BOX STRUCTURE DETAILS. STRUCTURE BOTTOM TYPE P WITH 3'-6" SQUARE STRUCTURE (ALTERNATE B 2 PIECE COVER * 3'-0" OPENING)
- 3. THE CONTRACTOR SHALL PROVIDE SHOP DRAWINGS OF ALL HOOKS, RACKS, FASTENERS, ANCHORS, AND STRAPS FOR USE INSIDE SPLICE BOXES TO BE APPROVED BY THE ENGINEER PRIOR TO INSTALLATION.
- 4. ALL FIBER OPTIC SPLICE BOXES MUST MEET H-20 OR HS-20 LOADING.
- 5. FIBER OPTIC SPLICE BOXES SHALL NOT CONTAIN ELECTRICAL CONDUIT OR CONDUCTORS. ELECTRICAL CONDUIT AND CONDUCTORS SHALL BE INSTALLED IN SEPARATE PULL BOXES.

- 6. SPLICE BOXES SHALL INCLUDE A SUMP AND ALL FOUR SIDES SHALL HAVE A MINIMUM OF FOUR (4) CONDUIT KNOCKOUTS AS REQUIRED BY PLANS.
- 7. REFER TO FDOT STANDARD SPECIFICATIONS FOR ROAD AND BRIDGE CONSTRUCTION, SECTION 425 FOR SPLICE BOX (VAULT/MANHOLE) REQUIREMENTS.
- 8. CABLE HOOKS SHALL PROVIDE A MINIMUM OF 3" SEPARATION BETWEEN CABLE AND BOTTOM OF SPLICE BOX.
- 9. WIRE GROUNDING UNIT REQUIRED TO BE INSTALLED WITHIN THE LOCATE WIRE PULL BOX ADJACENT TO EACH SPLICE BOX FOR BACKBONE AND LATERAL/DROP LOCATE WIRES.

	REVIS	SIONS		ENGINEER OF RECORD	STATE OF FLORIDA DEPARTMENT OF TRANSPORTATION			
DATE	DESCRIPTION	DATE	DESCRIPTION	DILIP K. MUNDKUR LICENSE NUMBER: 49031 BES, INC. 225 AVENUE D NW WINTER HAVEN, FL 33881				
					ROAD NO.	COUNTY	FINANCIAL PROJECT ID	
					NEPTUNE	OSCEOLA	436194-1-58-01	

TYPICAL SPLICE BOX DETAILS

SHEET NO.



TYPICAL CONDUIT INSTALLATION
IN LIMITED ACCESS RIGHT-OF-WAY

N.T.S.

NOTES:

- 1. OBSERVE ALL REQUIREMENTS OF THE SPECIFICATION AND PERMITTING AUTHORITIES IN EXCAVATION AND RESTORATION.
- 2. CONTRACTOR WILL BE RESPONSIBLE FOR EXISTING UTILITY LOCATES PRIOR TO CONSTRUCTION.
- 3. BACKFILL AND COMPACTION REQUIREMENTS PER FDOT STANDARD SPECIFICATIONS.
- 4. MOT DURING INSTALLATION OF ALL EQUIPMENT WILL BE PROVIDED IN ACCORDANCE WITH THE STANDARD PLANS, SERIES 102-600.
- 5. BACKBONE CONDUIT WILL BE PLACED AT 10' FROM L.A. R/W LINE IF PRACTICAL, UNLESS SHOWN OTHERWISE IN PLANS, AND THERE ARE NO OBSTRUCTIONS OR MAINTENANCE ACCESS ISSUES.

	100
Roksana	13610/15801
Rok	JWI
ΑM	FDT
11:53:12	N NCCONTOO
1/16/2023	F-\Worksate\FDOT\D02\A NEDTUNE

	REVIS	ENGINEER OF RECORD	STATE OF FLORIDA					
DATE	DESCRIPTION	DATE	DESCRIPTION	DILID K MUNDKUD	DEP	VSPORTATION	i	
				DILIP K. MUNDKUR LICENSE NUMBER: 49031 BES. INC.	1013111	31(11/11)111 01 11(11)	101 01(1111101)	i
					ROAD NO.	COUNTY	FINANCIAL PROJECT ID	ı
				225 AVENUE D NW WINTER HAVEN, FL 33881	NEPTUNE	OSCEOLA	436194-1-58-01	

TYPICAL CONDUIT
INSTALLATION DETAIL

SHEET NO.